# INCLINED AUTOWALK FOR SMOOTH PEOPLE FLOW®


KONE TravelMaster™ 115 technical information

### INCLINED AUTOWALK FOR SMOOTH PEOPLE FLOW®

The KONE TravelMaster™ 115 inclined autowalk is designed for use in commercial buildings, airports and railway stations where people and goods need transport. It complies with all international and local safety codes.

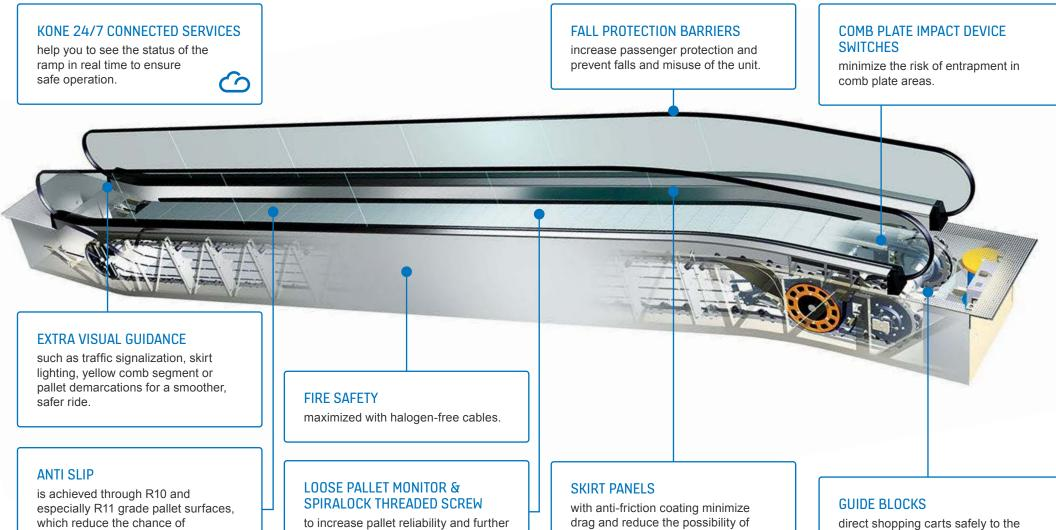
Applications	Retail, offices, stadiums, railways, exhibition centers, and airports
Environment	Indoor, semi-outdoor
Vertical rise	up to 7 m
Real inclination	10° / 12°
Group Arrangement	Single / Criss Cross / Parallel (2 or 3 units)
Pallet width	800 mm / 1000 mm
Speed	0.5 m/s
Truss deflection	1/750
Drive system type	Chain drive with worm gear
Pallet chain type	Inside Roller 75 x 25 mm
Controller	KONE 501B
Power supply	50Hz / 380V / 220V
	50Hz / 400V / 230V
	50Hz / 415V / 240V
	60Hz / 380V / 110V
	60Hz / 220V / 110V
	50Hz / 415V / 240V
Operation mode	Smart star-delta
	Standby speed with smart inverter
	Standby speed with smart inverter and/or automatic start/stop
Code compliance	EN115-1: 2008 +A1:2010 / EN115-1: 2017/GB16899-2011
	Regional Codes available (France, Russia, UK, Australia, Taiwan)





#### **KEY SPECIFICATIONS** SI K Vertical rise Real inclination 10° or 12° Pallet width Up to 7 meters 800/1000mm 2 Balustrade height 900/1000/1100 mm Speed **ISO Energy performance** 0.5 m/sclass A+++ Front Plate Black plastic Stainless steel Balustrade Safety glass 10 mm Balustrade height 900 mm / 1000 mm / 1100 mm Brushed satin stainless steel Decking Powder coating silver Natural anodized aluminum Skirt Stainless steel Sheet steel Ribbed aluminum natural color Access cover Ribbed aluminum with black grooves Aluminum access cover with no painted stainless steel surface (Diamond pattern) Cladding Hairline stainless steel Powder coated sheet steel (RAL 7036, RAL 7024) Painted sheet steel grey (RAL7036) Fitted by the customer Pallets Silver painted aluminum (Grinded surface R10 or R11) Black painted aluminum (Grinded surface R10 or R11) Natural aluminum (Grinded surface R10) Pallet demarcation Without color demarcation Yellow painted demarcation on two sides of pallet (not available for natural aluminum pallet) Comb segment Aluminum Aluminum with yellow coating (RAL 1023) Handrail lighting LED continuous light - different colors Skirt lighting LED continuous light - different colors LED spot Comb lighting LED static light - different colors LED flashing light - different colors Traffic lights LED arrows LED cube Understep lighting LED green light Soffit lighting LED continuous light - different colors LED spot, white color, 1 or 2 rows Cove lighting LED continuous light - different colors

### SAFETY = PEACE OF MIND




passengers slipping.

to increase pallet reliability and further reduce risk of entrapment.

drag and reduce the possibility of entrapment between skirt and pallets.

autowalk entrance



#### **BREEAM CERTIFICATION**

One credit can be achieved by fulfilling the following requirement:

The equipment is fitted with a passenger-sensing device for automated operation, so it operates in standby mode when there is no passenger demand

#### LEED CERTIFICATION

KONE solutions can contribute to several LEED certification categories.

### KONE RECOGNIZED AS A TOP PERFORMER IN 2020 CDP CLIMATE-CHANGE REPORTING

We are proud to once again be among the top performers in CDP climate change reporting with a score of A for 2020

KONE has received an A or A- score for eight consecutive years.

#### KONE RANKED AMONG THE TOP 100 MOST SUSTAINABLE COMPANIES IN THE WORLD

- KONE ranked 32nd in Corporate Knights' 2020 Global 100 Most Sustainable Corporations in the World
  - 2nd among its global category peers in "Machinery Manufacturing"
  - The only elevator and escalator industry company in the Top 100 ranking
- Top performer in environmental performance and social responsibility, such as employee retention and gender diversity
- The Global 100 ranking is based on a rigorous analysis of 7,500 companies with revenues of over USD 1 billion

### REDUCED ENVIRONMENTAL IMPACT

Installing an eco-efficient KONE inclined autowalk solution can help in achieving green building accreditations such as LEED or BREEAM certification.



#### ECO-EFFICIENT INCLINED AUTOWALK

KONE TravelMaster<sup>™</sup> 115 has achieved an A+++ energy performance certificate based on the ISO standard.

### 3 WAYS TO MAKE YOUR AUTOWALK MORE ECO-EFFICIENT

- High-efficiency motors minimize energy consumption at full speed.
- Long-lasting LED lighting is up to 80% more efficient than fluorescent lighting and lasts up to 10 times longer.
- Eco-efficient operational modes save energy by slowing down or stopping the autowalk completely when traffic is low. For example, when an autowalk is empty, energy consumption is further reduced with KONE's smart star-delta operational mode, which regulates the current needed for different types of load situations.

## **FLEXIBILITY TO** MATCH YOUR BUILDING REQUIREMENTS

KONE TravelMaster™ 115 is an inclined autowalk designed to satisfy all retail environment needs. It is engineered to maximize the customer shopping experience, with the perfect combination of safety and style.

### **Seismic Provisions**

For seismically active environments, a full range of different mountings are available to guard against even the strongest conditions.

#### **Flexible Features**

KONE TravelMaster<sup>™</sup> 115 inclined autowalks are designed to fit all your needs, from parking areas to shopping galleries. KONE engineering capabilities will help you to fulfill your requirements in the best possible way.









PALLET COLOR

Natural color

aluminum

Brown

Silver

painted

aluminum

COMB



Gray

Black

painted

aluminum



Red

PALLET DEMARCATION



Yellow painted on 2 sides (RAL1004) \*

#### SKIRTING





skirt with black

Brushed stainless steel skirt with clear anti-friction coating

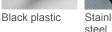
DISPLAY

anti-friction coating



Diagnostic display

Note





BALUSTRADE

Beige



Safety glass Passenger 10 mm fall protection barrier

#### ACCESS COVERS



Ribbed Ribbed aluminum aluminum with natural color black grooves

#### FRONT PLATE



\* Not available for natural aluminum pallet


steel

frame with no painted stainless steel surface (Diamond pattern)

Aluminum



steel



Brushed satin stainless aluminum





Powder coating silver (RAL9007)



Aluminum comb segments




vellow coating





anodized

#### CLADDING





Hairline Painted stainless steel (RAL 7036) Powder Powder coated sheet coated sheet steel steel (RAL 7036) (RAL 7024)

#### LED LIGHTING






D Skirt LED

LED Handrail LED Skirt lighting \* lighting\*

LED Skirt LED spot lighting Comb light \*

#### LED COVE LIGHTING








Side and Soffit soffit cladding \*

Side So cladding \* sp



#### ADDITIONAL LIGHTING






LED traffic light arrow in the decking

Understep lighting green

Note:

\* Available in white, blue, green, yellow, and red.

light cube



KONE provides innovative and eco-efficient solutions for elevators, escalators, automatic building doors and the systems that integrate them with today's intelligent buildings. We support our customers every step of the way: from design, manufacturing and installation to maintenance and modernization. KONE is a global leader in managing the smooth flow of people and goods throughout buildings. This makes us a reliable partner throughout the life cycle of buildings. We are fast, flexible, and we have a well-deserved reputation as a technology leader, with such innovations as KONE 24/7 Connected Services and KONE UltraRope®. KONE employs over 60,000 dedicated experts to serve you globally and locally.

#### **KONE CORPORATION**

#### Corporate offices

Keilasatama 3 P.O. Box 7 FI-02151 Espoo Finland Tel. +358 (0)204 751

#### www.kone.com

This publication is for general informational purposes only and we reserve the right at any time to alter the product design and specifications. No statement this publication contains shall be construed as a warranty or condition, express or implied, as to any product, its fitness for any particular purpose, merchantability, quality or representation of the terms of any purchase agreement. Minor differences between printed and actual colors may exist. KONE Care® and People Flow® are registered trademarks of KONE Corporation. Copyright © 2021 KONE Corporation.